

## Read Write Inc. Phonics Parents' Meeting Fred Talk

7 Sandy's Row | London | E1 7HW | 01275 331 230 | ruthmiskin.com

# What is phonics?

# Sounds

Consonant sounds – stretchy

f	l	m	n	r	S	V	Z	sh	th	ng nk

Consonant sounds – bouncy

b	C k	d	g	h	j	р	qu	t	W	Х	у	ch
	R											


Vowel sou		Vowel sounds – stretchy						
a	е	i	0	u	ay	ee	igh	OW

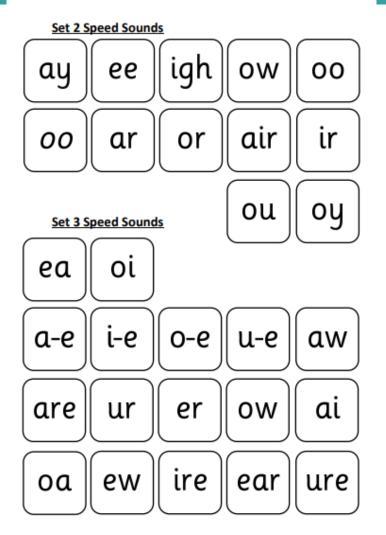
#### **Vowel sounds – stretchy**

00	00	ar	or	air	ir	ou	oy
			•••		••		<b>~y</b>




# Speed Sounds Set 1, 2 and 3





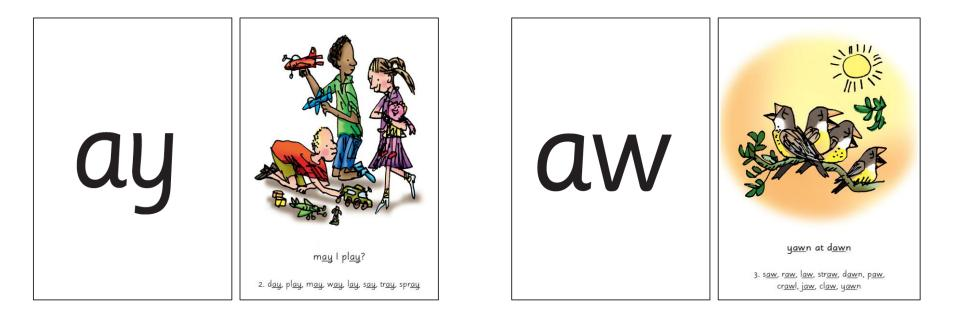
Ruth Miskin Training

## Name the pictures






### **Picture Phrases**



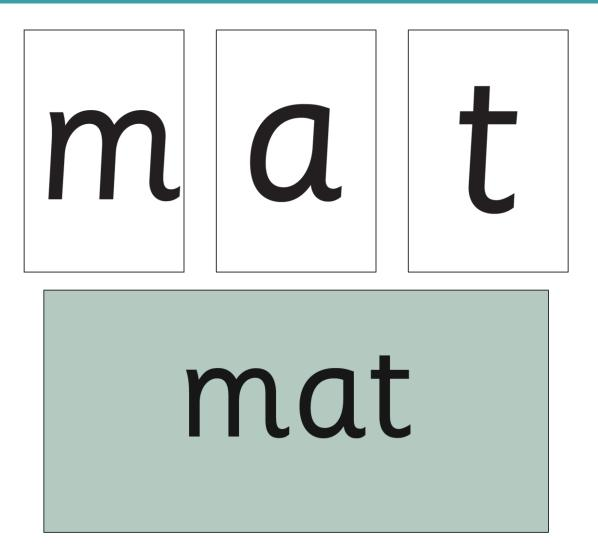


# Sounds + blending = reading





# **Reading with Fred Talk**





# Fred Talk routine

- 1. Say the word in sounds as Fred e.g. c-a-t.
- 2. Ask your child to repeat. Can they 'jump-in' with the whole word?
- 3. Say the word in sounds followed by the whole word e.g. c-a-t, cat
- 4. Ask your child to repeat





Fred games and Fred talk throughout the day

Shall we have some -u-n-ch?

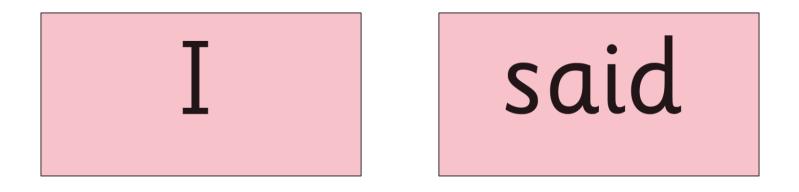
What would you like to p-l-ay?

Let's put on your c-oa-t.





# **Red Words**



This is Red Hat Rob.



"I will grab that cash box," he said.



# **Teaching letter formation**

#### Handwriting phrases for helping your child to form letters

This works best if your child practises for a short time every day.

- 1. Show the picture side and air-write as you say the phrase.
- 2. Ask your child to practise in the air with you.
- 3. Using a sharp pencil and sat at a table, encourage your child to have a go.
- 4. Praise your child for their efforts.
- m Maisie, mountain, mountain
- $\mathfrak{a}$  round the apple, down the leaf
- S slither down the snake
- d round his bottom, up his tall neck and down to his feet
- t down the tower, across the tower
- i down the body, dot for the head
- n down Nobby, over his net
- p down the plait and over the pirate's face
- q round her face, down her hair and give her a curl



# What can I do?

- 1. Use pure sounds, not letter names
- 2. Teach the picture names
- 3. Practise reading sounds speedily 'review, review, review'
- 4. Read with your child twice a week



# **Top Tips - Storytime**

- 1. Make it a treat
- 2. Make it a special quiet time
- 3. Show curiosity
- 4. Read story once without stopping
- 5. Chat about the story
- 6. Avoid testing with questions
- 7. Link to other stories and experiences
- 8. Read favourites over and over again
- 9. Use different voices
- 10. Love the book



**Online resources available** 

Ruth Miskin Parents' Page: http://www.ruthmiskin.com/en/parents/

Ruth Miskin Facebook: <a href="https://www.facebook.com/miskin.education">https://www.facebook.com/miskin.education</a>

Free e-books for home reading: <a href="http://www.oxfordowl.co.uk/Reading/">http://www.oxfordowl.co.uk/Reading/</a>



## Any other questions



